Baroda BNP Paribas Arbitrage Fund

(An Open ended Scheme investing in arbitrage opportunities.)

August 31, 2024

DEBT QUANTS

Yield to Maturity (%)	6.69
Average Maturity (Years)	0.29
Modified Duration (Years)	0.26
Macaulay Duration (Years)	0.26

KEY STATISTICAL RATIOS

Sharpe Ratio++	-1.47
Beta ++	0.86
Standard Deviation	0.74%
Information Ratio++	-0.05

FUND DETAILS



Category	Fund Manager~	Managing Fund Since	Experience
Equity	quity Neeraj Saxena 14-Mai		20
Fixed Income	Vikram Pamnani	16-Mar 22	14



Inception DateDecember 28, 2016



Category Arbitrage Fund



Benchmark Index Nifty 50 Arbitrage Index



₹1,261.98 Crores ₹ 1,301.10 Crores



Application Amount:

Minimum Application Amount:

₹ 5,000 per application and in multiples of ₹ 1 thereafter.

AUM*

Minimum Application Amount:

₹ 1,000 and in multiples of ₹ 1 thereafter.



Load Structure**

Entry Load: Not Applicable

Exit Load: If units of the scheme are redeemed or switched out within 15 days from the date of allotment – 0.25% of the applicable NAV

If units of the scheme are redeemed or switched out after 15 days from the date of allotment – Nil

**There is change in exit load structure w.e.f. Wednesday, January 17, 2024.

please refer Scheme Information Document of the scheme

∼Dedicated Fund Manager for Overseas Investments: Mr. Miten Vora (managing fund since December 01, 2022)

**The scheme is a 'Transferee Scheme', and accordingly, the ratios are being provided considering the weighted average NAVs of both the Transferor Scheme and Transferee Scheme.

*Monthly AAUM and AUM - Excluding inter-scheme Investments, if any. by other schemes of Baroda BNP Paribas Mutual Fund, as may be applicable.

ABOUT THE FUND

- Baroda BNP Paribas Arbitrage Fund aims to generate long-term capital growth primarily by using arbitrage strategy in equity markets and also invests a small component in short-term fixed income instruments.
- The portfolio will be managed using the arbitrage strategy by taking advantage from the price differentials in the spot/cash and derivatives segments of the market.
- The fund intends to benefit from the difference in pricing in cash and futures market. An arbitrage opportunity prevails when one buys a stock in the cash market and sells it at a higher price in the futures market so as to lock-in the potential gain.
- Fixed Income: Up to 35% would be invested in debt and money market instruments with maturity up to 91 days only and/or units of liquid fund.

PORTFOLIO POSITIONING

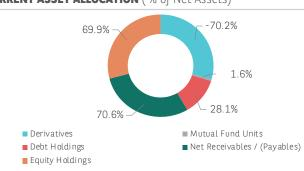
- Average rollover cost across stock futures during the expiry week (Aug-24) were around 58-62 bps.
- Nifty Index rollovers stood at 77% vs 73% (higher than 3M avg)
- Bank Nifty rollovers stood at 68 % vs 72% (lower than 3M avg).
- Stock futures rollovers stand at 91% vs 92% (lower than 3M avg).
- Market-wide rollovers is at 89%, vs 88% (higher than 3M avg)
- Nifty futures will start the Sep series at higher OI base of ~1.42 Cr shares vs. ~1.38Cr shares seen at the start of Aug series
- India Domestic Arb book moves to INR 2,27,000/-Cr (Aug-24) vs INR ~2,20,000/- Cr. (July -24)

Key triggers for coming (Sep-24) expiry

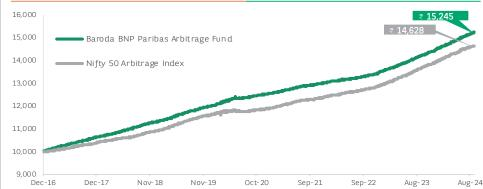
• Key triggers for coming (Sep 24) expiry - Auto Sales, Brent crude, Inflation data, US rate cut & move for DXY.

CURRENT ASSET ALLOCATION (% of Net Assets)

Source: Dolat Capital, Philip Capital



NAV MOVEMENT (₹10,000 Invested at Inception)



NAV & index values re-based to ₹ 10,000 depicting lump sum investment since the inception date of the fund.

The above chart show the NAV movement since inception to 31st August 2024. For complete performance detail please refer page 2.

Data as on August 31, 2024



Together for more

PERFORMANCE OF BARODA BNP PARIBAS ARBITRAGE FUND

	Scheme managed by Mr. Neeraj Saxena (For	1 Ye		3 ye	ars	5 Ye	ars	Since Inc	ception	Date of
S.No	equity Portion) & Mr. Vikram Pamnani (For Fixed Income Portfolio)	Returns In ₹ *	CAGR(%)	Returns In ₹ *	CAGR(%)	Returns In ₹ *	CAGR(%)	Returns In ₹ *	CAGR(%)	Inception of the Scheme
1	Baroda BNP Paribas Arbitrage Fund	10768.09	7.68	11816.60	5.72	12909.31	5.23	15244.60	5.65	28-Dec-16
	Nifty 50 Arbitrage Index	10766.04	7.66	11912.84	6.01	12782.37	5.03	14627.96	5.08	
	Additional Benchmark CRISIL 1 Year T-Bill Index	10749.83	7.50	11800.57	5.67	13099.13	5.54	15599.95	5.96	

^{*}Returns in ₹ show the value of 10,000/- invested for last 1 year, last 3 years, last 5 years and since inception respectively.

PERFORMANCE OF FUNDS MANAGED BY MR. VIKRAM PAMNANI (Who Manages Total 20* Schemes)

S.No	Scheme Name	CAGR%		
5.NO	Scrieme Name	Last 1 Year	Last 3 Years	Last 5 Years
1	Baroda BNP Paribas Banking and PSU Bond Fund	7.69	5.27	N.A.
_	CRISIL Banking and PSU Debt A-II Index	7.38	5.40	N.A.
2	Baroda BNP Paribas Equity Savings Fund	17.63	9.34	9.65
2	NIFTY Equity Savings Index TRI	16.28	9.27	10.96
3	Baroda BNP Paribas Corporate Bond Fund	8.11	5.30	6.35
3	CRISIL Corporate Debt A-II Index	7.60	5.55	6.59
4	Baroda BNP Paribas Dynamic Bond Fund	9.06	6.79	6.67
4	CRISIL Dynamic Bond A-III Index	8.39	5.61	6.82
5	Baroda BNP Paribas Medium Duration Fund (Scheme has one segregated portfolio)	7.60	5.67	5.73
	CRISIL Medium Duration Debt A-III Index	7.57	5.00	6.77
	Baroda BNP Paribas Gilt Fund	8.86	5.93	6.24
6	CRISIL Dynamic Gilt Index	9.36	6.06	6.63
7	Baroda BNP Paribas Short Duration Fund	7.49	6.27	5.79
/	CRISIL Short Duration Debt A-II Index	7.57	6.24	5.88
0	Baroda BNP Paribas Liquid Fund	7.39	6.08	5.33
8	CRISIL Liquid Debt A-I Index	7.32	6.06	5.31
0	Baroda BNP Paribas Ultra Short Duration Fund	7.49	6.27	5.79
9	CRISIL Ultra Short Duration Debt A-I Index	7.57	6.24	5.88
10	Baroda BNP Paribas Low Duration Fund	7.61	6.10	6.43
10	CRISIL Low Duration Debt A-I Index	7.49	6.02	6.04
1.1	Baroda BNP Paribas Money Market Fund	7.28	5.89	5.21
11	CRISIL Money Market A-I Index	7.46	6.20	5.67
12	Baroda BNP Paribas Credit Risk Fund (Scheme has one segregated portfolio)	8.53	9.70	8.66
	CRISIL Credit Risk Debt B-II Index	7.79	6.67	7.83
13	Baroda BNP Paribas Nifty SDL December 2026 Index Fund	8.09	N.A.	N.A.
13	NIFTY SDL December 2026 Index	8.37	N.A.	N.A.
14	Baroda BNP Paribas Floater Fund	8.87	N.A.	N.A.
14	CRISIL Low Duration Debt A-I Index	7.49	N.A.	N.A.
15	Baroda BNP Paribas NIFTY SDL December 2028 Index Fun	8.51	N.A.	N.A.
12	NIFTY SDL December 2028 Index	8.89	N.A.	N.A.
16	Baroda BNP Paribas Aggressive Hybrid Fund	34.82	15.53	18.77
10	CRISIL Hybrid 35+65 - Aggressive Index	28.39	13.85	17.00
17	Baroda BNP Paribas Overnight Fund	6.79	5.66	4.83
17	CRISIL Liquid Overnight Index	6.83	5.72	4.88
	Baroda BNP Paribas Multi Asset Fund	34.49	N.A.	N.A.
18	65% of Nifty 500 TRI + 20% of NIFTY Composite Debt Index +15% of INR Price of Gold	31.60	N.A.	N.A.

 $[\]hbox{* Vikram Pamnani also manages Baroda BNP Paribas Retirement Fund which has not completed 6 months.}$

Neeraj Saxena also manages Baroda BNP Paribas Nifty Bank ETF and Baroda BNP Paribas Nifty 50 Index Fund, since the fund has not completed 6 months, performance has not been disclosed. Where returns are not available for a particular period, they have not been shown.

Past performance may or may not be sustained in future and is not a guarantee of any future returns. Returns do not take into account the load, if any. Returns are for growth option. Different plans shall have a different expense structure. The performance details provided above are for regular/distributor plan.

Kindly refer to the table below for fund managers & managing since details:

Scheme Name	Fund Managers	Managing Fund Since		
Baroda BNP Paribas Arbitrage Fund	Mr. Neeraj Saxena Mr. Vikram Pamnani	14-Mar-22 16-Mar-22		
Baroda BNP Paribas Corporate Bond Fund	Mr. Prashant Pimple, Mr. Vikram Pamnani	11-Jul-2024		
Baroda BNP Paribas Dynamic Bond Fund	Mr. Prashant Pimple, Mr. Vikram Pamnani	11-Jul-2024		
Baroda BNP Paribas Medium Duration Fund (Scheme has one segregated scheme)	Mr. Prashant Pimple, Mr. Vikram Pamnani	11-Jul-2024		
Baroda BNP Paribas Credit Risk Fund (Scheme has one segregated portfolio)	Mr. Prashant Pimple Mr. Vikram Pamnani	21-0ct-2022 11-Jul-2022		
Baroda BNP Paribas Short Duration Fund	Mr. Prashant Pimple, Mr. Vikram Pamnani	11-Jul-2024		

Data as on August 31, 2024



Together for more

Kindly refer to the table below for fund managers & managing since details:

Scheme Name	Fund Managers	Managing Fund Since
Baroda BNP Paribas Low Duration Fund	Mr. Prashant Pimple, Mr. Vikram Pamnani	27-Dec-2017, 1-Jul-2024
Baroda BNP Paribas Ultra Short Duration Fund	Mr. Prashant Pimple, Mr. Vikram Pamnani	14-Mar-2022, 11-Jul-2024
Baroda BNP Paribas Liquid Fund	Mr. Prashant Pimple, Mr. Vikram Pamnani	14-Mar-2022, 11-Jul-2024
Baroda BNP Paribas Multi Asset Fund	Mr. Jitendra sriram, Mr. Vikram Pamnani	19-Dec-2022
Baroda BNP Paribas Floater Fund	Mr. Prashant Pimple, Mr. Vikram Pamnani	26-Apr-2023, 11-Jul-2024
Baroda BNP Paribas Retirement Fund	Mr. Pratish Krishnan (Equity Portfolio) Mr. Prashant Pimple, Mr. Vikram Pamnani (Fixed Income Portfolio)	28 May 2024 11-Jul-2024
Baroda BNP Paribas Innovation Fund	Mr. Prashant Pimple	05-Mar-2024
Baroda BNP Paribas Overnight Fund	Mr. Vikram Pamnani	14-Mar-2022
Baroda BNP Paribas Gilt Fund	Mr. Prashant Pimple, Mr. Vikram Pamnani	11-Jul-2024
Baroda BNP Paribas Nifty SDL December 2026 Index Fund	Mr. Prashant Pimple, Mr. Vikram Pamnani	11-Jul-2024
Baroda BNP Paribas Nifty SDL December 2028 Index Fund	Mr. Prashant Pimple, Mr. Vikram Pamnani	11-Jul-2024
Baroda BNP Paribas Money Market Fund	Mr. Prashant Pimple, Mr. Vikram Pamnani	14-Mar-2022, 11-Jul-2024
Baroda BNP Paribas Nifty 50 Index Fund	Mr. Neeraj Saxena	29-Jan-24
Baroda BNP Paribas NIFTY BANK ETF	Mr. Neeraj Saxena	18-Jun-24

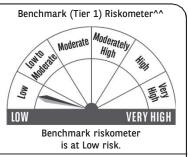
Baroda BNP Paribas Arbitrage Fund

(An open-ended equity scheme investing in arbitrage opportunities)

This product is suitable for investors who are seeking*:

- ► Wealth creation in long term
- ► Investment in a diversified portfolio of equity and equity related instruments, including use of equity derivatives strategies and arbitrage opportunities with exposure in debt & money market instruments





^^Riskometer For Scheme: basis it's portfolio, For Benchmark (Nifty 50 Arbitrage Index): basis it's constituents; as on August 31, 2024

*Investors should consult their financial advisers if in doubt about whether the product is suitable for them.

DISCLAIMERS

Debt Quants - The information contained in this report has been obtained from sources considered to be authentic and reliable. The quantitative data does not purport to be an offer for purchase and sale of mutual fund units.

#Key Statistical Ratios - The information contained in this report has been obtained from sources considered to be authentic and reliable. This quantitative data does not purport to be an offer for purchase and sale of mutual fund units. The risk free rate of return considered for calculation of Sharpe ratio is 6.75%, as per 1 day MIBOR rate on the last business day of the month. Sharpe Ratio (annualised), Standard Deviation (annualised) and Beta are based on last 36 monthly data points. Information ratio aims to show consistency in generating excess returns relative to benchmark which is measured by the tracking error. Tracking error is the measure of the deviation from the benchmark.

Portfolio Positioning- details contained herein is for general information purposes only and does not indicate assurance of future Scheme performance. The sector(s)/stock(s) mentioned in this document do not constitute any recommendation of the same and Baroda BNP Paribas Mutual Fund may or may not have any future position in these sector(s)/stock(s). Further, the portfolio of the Scheme is subject to changes within the provisions and limitations of Scheme Information Document (SID). For further details on asset allocation, investment strategy and risk factors of the Scheme please refer to SID available on our website (www.barodabnpparibasmf.in).

NAV Movement (Rs. 10,000 Invested at Inception) - All returns are for Regular Plan - Growth Option. Past performance may or may not be sustained in future and is not a guarantee of any future returns. Returns do not take into account the load, if any.

Concept of Macaulay duration - The Macaulay Duration is a measure of a bond's sensitivity to interest rate changes. It is expressed in annual terms. It is the weighted average term to maturity of the cash flows from a bond. The weight of each cash flow is determined by dividing the present value of the cash flow by the price. Factors like a bond's price, maturity, coupon, yield to maturity among others impact the calculation of Macaulay duration. The Macaulay duration can be viewed as the economic balance point of a group of cash flows. Another way to interpret the statistic is that it is the weighted average number of years an investor must maintain a position in the bond until the present value of the bond's cash flows equals the amount paid for the bond. As it provides a way to estimate the effect of certain market changes on a bond's price, the investor can choose an investment that will better meet his future cash needs

Kindly note that with effect from September 11, 2024, Baroda BNP Paribas Medium Duration Fund ('Merging Scheme') has merged into Baroda BNP Paribas Credit Risk Fund ('Surviving Scheme') and the merging scheme is no longer in existence. The segregated portfolio under the merging scheme is now under the surviving scheme.

Kindly note that with effect from September 11, 2024, Baroda BNP Paribas Floater Fund ('Merging Scheme') has merged into Baroda BNP Paribas Money Market Fund ('Surviving Scheme') and the merging scheme is no longer in existence.

The risks associated with investments in equities include fluctuations in prices, as stock markets can be volatile and decline in response to political, regulatory, economic, market and stock-specific development etc. Please refer to Scheme Information Document for detailed Risk Factors, asset allocation, investment strategy etc.

The material contained herein has been prepared without regard to the individual financial circumstances and objectives of persons who receive it. This information is meant for general reading purpose only and is not meant to serve as a professional guide for the readers. Except for the historical information contained herein, statements in this publication, which contain words or phrases such as 'will', 'would', etc., and similar expressions or variations of such expressions may constitute 'forward-looking statements. These forward-looking statements involve a number of risks, uncertainties and other factors that could cause actual results to differ materially from those suggested by the forward-looking statements. BBNPPAMIPL undertakes no obligation to update forward-looking statements to reflect events or circumstances after the date thereof. The words like believe/belief are independent perception of the Fund Manager and do not construe as opinion or advise. This information is not intended to be an offer to see or a solicitation for the purchase or sale of any financial product or instrument. The information should not be construed as an investment advice and investors are requested to consult their investment advisor and arrive at an informed decision before making any investments. The Trustee, AMC, Mutual Fund, their directors, officers or their employees shall not be liable in any way for any direct, indirect, special, incidental, consequential, punitive or exemplary damages arising out of the information contained in this document.

BARODA BNP PARIBAS ASSET MANAGEMENT INDIA PVT. LTD.

Corporate Identity Number (CIN): U65991MH2003PTC142972

201 (A), 2nd Floor, A Wing, Crescenzo, C-38 & C-39, G-Block, Bandra Kurla Complex, Mumbai 400 051 India.

Call 1800 2670 189 (toll free) | <u>Visit www.barodabnpparibasmf.in</u>

Mutual Fund investments are subject to market risks, read all scheme related documents carefully.